

PreparedBC: Household Emergency Plan



PreparedBC

HOUSEHOLD EMERGENCY PLAN

Family last name and home address:

Family member contact information:

Full name:	Phone:	Email:
	·	

TIP:

Keep this plan in an easyto-find, easy-to-remember place (for example, with your emergency kit). You may also want to make duplicate copies to keep in your car and/or at work.

TIP:

Your family may not be together when a disaster occurs, so it's important to practice what you've planned so you know how to connect with each other in the case of an emergency. Be sure to discuss what you would do in different situations. Review and update your plan yearly.

Pet information:

Name:	Type/Breed:	Colour:	Registration/ID:

Plan of action:

- 1. The disasters most likely to affect our household are:
- 2. The escape exits from our home are:
- **3.** If separated during an emergency (i.e. if at work or school), the meeting place near our home is:
- 4. The route to get to our neighbourhood meeting place is:

TIP:

Your pets should wear current identification tags and have their vaccinations up-to-date at all times. Along with your information on their tag, also include the phone number of your out-ofarea contact.

- 5. If we cannot return home or are asked to evacuate, the meeting place outside of our neighbourhood is:
- 6. The route to get to our meeting place outside of our neighbourhood is:
- 7. The room we would go to in our home if we are asked to "shelter-in-place" (that is, stay inside and seal off doors, windows and vents) is:

School-aged children:

People designated to pick up children from school:Name:Phone:Email:

SCHOOL NAME(S) AND ADDRESS(ES)

School name:	School name:
Child attending:	Child attending:
School address:	School address:
Phone:	Phone:
School name:	School name:
Child attending:	Child attending:
School address:	School address:
Phone:	Phone:
School name:	School name:
Child attending:	Child attending:
School address:	School address:
Phone:	Phone:

TIP:

Inform your child(ren)'s school who you've designated to pick them up if you are unable.


TIP:

Pack an envelope in your child(ren)'s backpack that contains your contact information, a recent photo of your family, their health information or special requirements, and your out-of-area contact's information.



TIP:

Check with your child(ren)'s school or daycare about their emergency plans. Ask how they will communicate with families during an emergency and what type of authorization they require to release your child(ren) to a designated person if you are unable to pick them up yourself.



Our neighbours:

Street address: Street address:		Street address:	
Name(s):	Name(s):	Name(s):	
Phone:	Phone:	Phone:	
Email:	Email:	Email:	
Skills/resources:	Skills/resources:	Skills/resources:	
Emergency role:	Emergency role:	Emergency role:	
Other notes:	Other notes:	Other notes:	
Street address:	Street address:	Street address:	
Name(s):	Name(s):	Name(s):	
Phone:	Phone:	Phone:	
Email:	Email:	Email:	
Skills/resources:	Skills/resources:	Skills/resources:	
Emergency role:	Emergency role:	Emergency role:	
Other notes:	Other notes:	Other notes:	
Street address:	Street address:	Street address:	
Name(s):	Name(s):	Name(s):	
Phone:	Phone:	Phone:	
Email:	Email:	Email:	
Skills/resources:	Skills/resources:	Skills/resources:	
Emergency role:	Emergency role:	Emergency role:	
Other notes:	Other notes:	Other notes:	



PreparedBC

HOUSEHOLD EMERGENCY PLAN

Our out-of-area contact(s):

- After a major disaster, local phone service may be limited, so phone your out-of-area contact to keep in touch with your family
- Listen to the radio or TV for phone-use instructions, then call your contact person to say how you are, where you are and what your plans are
- Keep the call short and, if possible, arrange to call back at a specified time for another check-in

OUT-OF-AREA CONTACT:

Name:

City/Province:

Phone:

PLACES TO MEET FAMILY:

Working days	location:
--------------	-----------

daytime:

evening:

Non-working days location:

daytime:

evening:

Family member health information

Full Name:

Care card number:

Medications, medical equipment or other health information: Full Name: Additional health information:

TIP:

Keep copies of birth and marriage certificates, passports, licences, wills, land deeds, insurance and other important documents in a safe place both inside and outside your home, such as a safety deposit box or give them to trusted friends or family who live out of town.

TIP:

Keep a month's supply of prescription medication in your grab-and-go bag. Be sure to check it regularly and replace before it expires. Also, store an extra set of contact lenses and prescription glasses, if possible.

FAMILY DOCTOR(S):

Phone:

Household utilities:

- **1.** Location of fire extinguisher(s):
- 2. Water valve location:
 - a. Utility company phone number:
- **3.** Electrical panel location:
 - a. Utility company phone number:
- 4. Gas valve location:
 - a. Utility company phone number:
- 5. Floor drain location:

Other information:

Insurance agent/company contact information and policy number: Home:

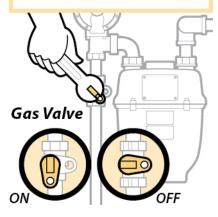
Auto:

Life:

Emergency kit location:

TIP:

Only shut off gas when local officials tell you to do so. Do not try to turn it back on. Only a registered gas contractor can do that safely.



TIP:

Make large, easy-tosee signs indicating the location of the water and gas shut-offs, as well as for the front of the electrical panel.



Check with your insurance agent/company about what sort of assistance they can provide if you are evacuated for your home or cannot return.

PreparedBC

HOUSEHOLD EMERGENCY PLAN

Basic Emergency Supply Kit



First Aid kit and medications



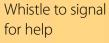
Battery-powered or hand crank radio tuned to





Battery-powered or hand crank flashlight with extra batteries







Cell phone with chargers, inverter or solar charger



Local maps (identify place) and some cash in small bills

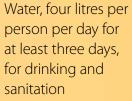


At least a threeday supply of non-perishable food. Manual can opener for cans



Garbage bags, moist towelettes and plastic ties for personal sanitation







Seasonal clothing



contaminated air



a family meeting

Emergency Contact Information Cards

You and each family member should carry this card at all times

BRITISH	Emergency	BRITISH Emergency
COLUMBIA	ManagementBC	COLUMBIA ManagementBC
 After a major disaster, phone your out-of-are Listen to the radio or contact person to say plans are 	NTACT INFORMATION CARD local phone service may be limited, so ea contact to keep in touch with your family IV for phone-use instructions, then call your how you are, where you are and what your d, if possible, arrange to call back at a ther check-in	
BRITISH	Emergency	BRITISH Emergency
COLUMBIA	ManagementBC	COLUMBIA ManagementBC
 After a major disaster, phone your out-of-are Listen to the radio or contact person to say plans are 	NTACT INFORMATION CARD local phone service may be limited, so ea contact to keep in touch with your family IV for phone-use instructions, then call your how you are, where you are and what your d, if possible, arrange to call back at a ther check-in	
BRITISH	Emergency	BRITISH Emergency
COLUMBIA	ManagementBC	COLUMBIA ManagementBC
 After a major disaster, phone your out-of-are Listen to the radio or contact person to say plans are 	NTACT INFORMATION CARD local phone service may be limited, so ea contact to keep in touch with your family IV for phone-use instructions, then call your how you are, where you are and what your d, if possible, arrange to call back at a ther check-in	
BRITISH	Emergency	BRITISH Emergency
COLUMBIA	ManagementBC	COLUMBIA ManagementBC
 After a major disaster, phone your out-of-are Listen to the radio or 	NTACT INFORMATION CARD local phone service may be limited, so ea contact to keep in touch with your family IV for phone-use instructions, then call your how you are, where you are and what your	

Plan for each family member to call or e-mail your out-of-area contact in the event of an emergency. Let them know if you are okay, where you are located and when you will be calling them back. Teach young children how to make this call as well.

Emergency Contact Information Cards

You and each family member should carry this card at all times

Out-of-area contact	t		Out-of-area conta	act	
Name:	City/Province:	Phone:	Name:	City/Province:	Phone:
Places to meet fam Working days loca			Places to meet fa Working days lo		
daytime:				evening:	
Non-working day: daytime:			Non-working d <i>daytime:</i>	ays location: evening:	
Out-of-area contact	t		Out-of-area conta	act	
Name:	City/Province:	Phone:	Name:	City/Province:	Phone:
Places to meet fami	ily		Places to meet fa	mily	
Working days loca daytime:			Working days lo <i>daytime:</i>	ocation: <u>evening:</u>	
Non-working day <i>daytime</i> :	s location: evening:		Non-working d <u>daytime:</u>	ays location: 	
Out-of-area contact	t		Out-of-area conta	act	
Name:	City/Province:	Phone:	Name:	City/Province:	Phone:
Places to meet fam			Places to meet fa		
Working days loca daytime:			Working days lo daytime:	ocation: evening:	
Non-working day <i>daytime:</i>	s location: evening:		Non-working d. <u>daytime:</u>	ays location: evening:	
Out-of-area contact			Out-of-area conta		
Name:	City/Province:	Phone:	Name:	City/Province:	Phone:
Places to meet fam			Places to meet fa		
Working days loca daytime:	ation: <u>evening:</u>		Working days lo daytime:	ocation: <u>evening:</u>	
Non-working day	s location:		Non-working d	ays location:	

TIP:

If you have or a family member has physical, medical, sensory or cognitive disabilities, or require(s) extra assistance, be sure to establish a support network of friends, relatives, health-care providers, co-workers and neighbours who understand these special needs.



